

MASTERS OF DISTRIBUTION HOW TO ADVERTISE ON



WHO ARE THEY?

Rent Private Villas is the leading agency in Cyprus, and are now expanding worldwide.

THEY STRONG?

WHERE ARE | Cyprus, and worldwide

WHAT INFORMATION DO WE SEND TO THEM?







Rentals United sends Rent Private Villas

- Rates
- Availability
- All static content such as amenities, description, photos etc

Changes are updated automatically but needs to be done in your PMS or your own platform if we are connected via API. If you only use Rentals United, changes in our platform will be pushed automatically to the channel.

DO THEY WANT?

WHAT RATES | The Channel charges 10 % from the rates received via Rentals United.



Rack rates

HOW IS THE CONNECTION PROCESS?



You will have to sign an agreement with some channels and/or answer additional questions. Note, that even if you have connected your properties from Rentals United, you will not be live until an agreement has been signed.

Check your spam box for emails from the channel. Also, make sure you have the correct email for notifications set up in Rentals United, so they can reach you.

Average onboarding time is I week. If you haven't heard back from the channel after this week please email them directly at: support@rentprivatevillas.com

Some channels don't accept all locations or type of property.

Rentals United can not influence this or the time it takes for the channel to put you live.

HOW IS THEIR BOOKING PROCESS?

Rentals United will send you the booking confirmation. You need to arrange the check-in details yourself with the guest.



Direct contact

HOW ARE THEIR BOOKING MODELS?

Instant booking

Rent Private Villas work on Instant booking. All bookings must be accepted.

HOW IS THEIR PAYMENT PROCESS?



Payment taken by channel

Channel charges the guest. The channel pay out only once the guest has checked in. They pay out via bank transfer 24 hours after the client has arrived.

CAN YOU UPLOAD YOUR OWN **CANCELLATION POLICY?**



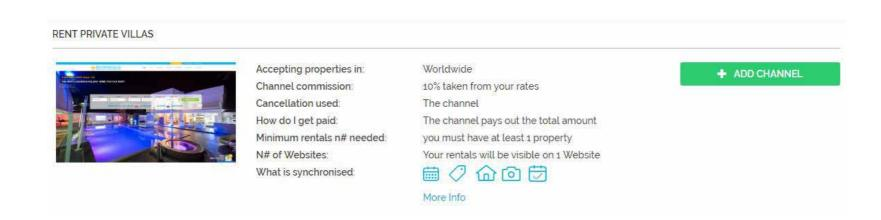
Yes. Your cancellation policy will be used

REMEMBER! All bookings must be accepted.

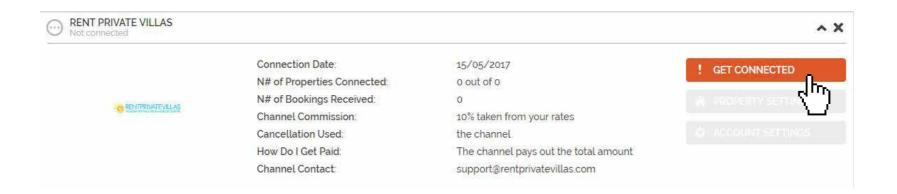
STEP BY STEP HOW TO ADVERTISE ON



STEP | Go to "Add channels" on the main menu, search the name of the channel you want to connect to and click on "Add channel".

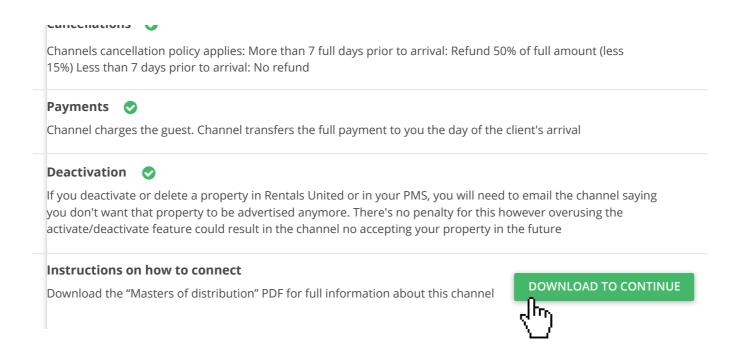


STEP 3 Go to "My channels" on the main menu, click on "Get connected" to read Rent Private Villa's Terms & Conditions.

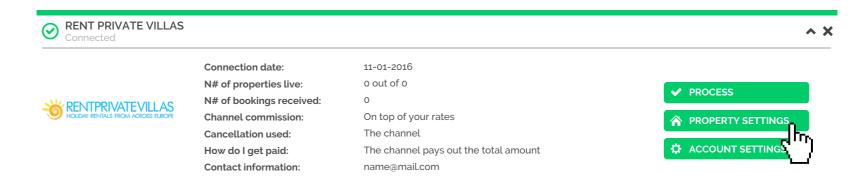




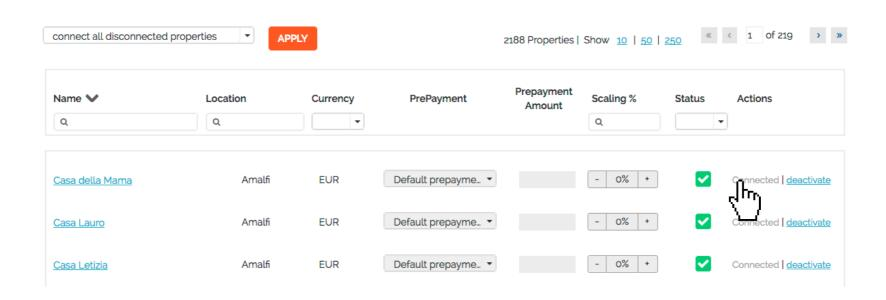
Go through the checklist and accept the Terms & Conditions of the channel. Some channels may need you to create an account in their website.



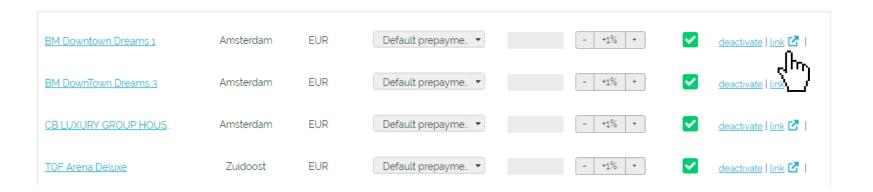
After you have connected your properties you will be able to see the connection in "My Channels", "Property settings".



All your properties should say "Connected" in gray on the right side.
This doesn't mean they are live yet, it may take a couple of days before Rent Private Villas publishes your properties.



STEP 8 Check if your properties are live soon. When they are live, a blue icon with a link to the property will appear on the right.



If you want to disconnect properties do it in Rentals United and not in Rent Private Villas.

NKA1 Lioness' Fountain	Nicosia	EUR	Default prepayment	0%	\odot	deactivate Link
PAH1 Apollo Heights Golf Suite	Kouklia	EUR	Default prepayment	0%	⊘	dead, Link
PAVGg Vavara g	Paralimni	EUR	Default prepayment	0%	⊘	deactivate Link